Doc M Bathroom - Individual Items

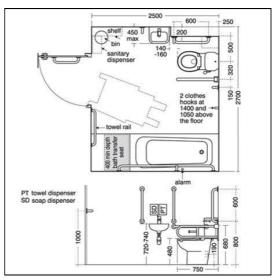
ILLUSTRATED S1699 Nisa Lowline 170cm x 70cm steel bath, anti-slip, no tap S3054 Contour 21 close coupled raised height toilet bowl with horizontal outlet, 75cm projection with floor fixing kit S3654 Contour 21 close coupled 4.5 litre delay fill single flush syphon cistern for 75cm projection bowl, bottom supply, internal overflow with spatula lever (reversible) and secure cover fastener S4066 Contour 21 toilet seat only, top fixing hinges and retaining S2311 Portman 21 washbasin 50cm, 1 taphole with overflow, no chainstay hole E0157 Wall fixing set Waste 11/4" brass anti theft swivel plug waste, 80mm S8733 slotted tail S6454 Contour 21 grab rail straight 60cm long x 35mm diameter Contour 21 hinged support rail 80 x 35mm diameter, Doc S6360 S6363 Toilet roll holder for Contour 21 hinged arm rail S6452 Contour 21 grab rail straight 45cm long x 35mm diameter Contour 21+ thermostatic wall mounted bath filler with A7005 thermal cleanse feature and fast fix wall bracket Waste 1½" bath chain and overflow, plastic plug S8830

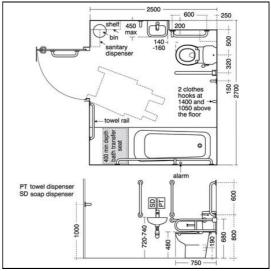
OPTIONS

S6453	Contour 21 grab rail straight 50cm long x 35mm diameter	
S1765	Nisa Lowline 170cm x 70cm steel bath with 2 tapholes and handgrips	
S9137	Bracket concealed with clamps and centre waste support for Portman 21 washbasins 60 and 50cm	
S6460	Contour 21 grab rail straight 110cm long x 35mm diameter	
A7006	Contour 21+ thermostatic 2 hole rim mounted bath filler with thermal cleanse feature and rim mounting legs	
S8920	Trap 1¼" plastic resealing bottle, 75mm seal, multi-purpose outlet	
A5900	TMV thermostatic mixing valve, 15mm	

ILLUSTRATED PRODUCT DETAILS

Sizes S2311	w:50 x d:42	Finishes S1699 White (01)
Weights \$1699	48.35 KG	S3054 White (01)
S3054 S3654	25.86 KG 16.70 KG	S3654 White (01)
S4066 S2311 E0157	1.55 KG 12.73 KG 0.16 KG	S4066 White (01)
S8733 S6454	0.35 KG 2.00 KG	S2311 White (01)
S6360 S6363	3.15 KG 0.34 KG	E0157 Neutral / No Finish





ACCREDITATIONS

S3654(01)	
Unified Water Label	4.5 Average Flushing Volume (Litres)
S1699(01)	
Unified Water Label	147.0 Litres
A7005(AA)	
Unified Water Label	20.00 Litres Per Minute
S1765(01)	
Unified Water Label	147.0 Litres
A7006(AA)	
Unified Water Label	20.00 Litres Per Minute

E: info@idealspec.co.uk | T: 0870 122 8822 | F: 0870 122 8282 | www.idealspec.co.uk



Doc M Bathroom - Individual Items







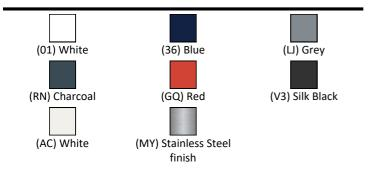
FEATURES







FINISH OPTIONS



Flow rates A7005

20 Litres per minute @ 3

bar pressure

Standards

Vitreous china to BS 3402.

Special Notes

For LRV & RAL numbers see Doc M introduction. S6360 hinged support x 1 (minimum).

S6454 60cm rail x 4 or x 3 if towel rail (by others) is used.

S6452 45cm rail x 1 for back of door.

S6462 175cm straight rail for side of bath.

Optional S6453 50cm rail x 1 for rear of bath.

Panels and boxing in by others.

Under washbasin mixer A5900(AA) to TMV3

