# Tesi Wall Hung Toilet

#### ILLUSTRATED

T3545	Tesi wall hung toilet bowl with horizontal outlet and hidden fixations
T3527	Tesi toilet seat and cover, slim with quick release, slow close
R0115	Oleas M1 mechanical dual flushplate Ideal Standard - chrome
R0153	ProSys 1150mm height, mechanical wall hung WC frame, 120 depth, front actuation

#### OPTIONS

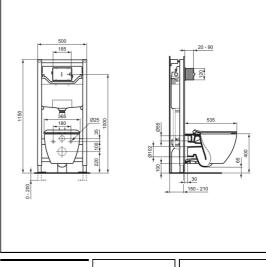
R0158	ProSys electronic conversion kit for proximity actuated flushplates (Altes & Symfo) (120 depth frames and cisterns only)
R0176	Prosys conversion kit (front to top actuation) for mechanical 150 depth frames & cisterns (for when using Oleas flushplates)
S3643	Conceala 2 4.5/3 or 4/2.6 litre cistern, dual flush valve, side supply, internal overflow, alternative height plastic flushbends, no flushplate/button
E2125	Conceala 2 concealed cistern universal height, side inlet cistern - pneumatic dual flush valve - no flushplate - 6/4 litre flush
T3528	Tesi toilet seat and cover, slim
R0116	Oleas P1 pneumatic dual flushplate Ideal Standard - white
R0121	Oleas M2 mechanical dual flushplate Ideal Standard - white
R0119	Oleas P2 pneumatic dual flushplate Ideal Standard - white
R0123	Oleas M3 mechanical dual flushplate Ideal Standard - white
R0124	Oleas P3 pneumatic dual flushplate Ideal Standard - white
R0110	Solea P2 pneumatic dual flushplate
R0130	Altes NT1 electronic (proximity) ceramic dual flushplate Ideal Standard - white
R0129	Symfo NT1 electronic (proximity) glass dual flushplate Ideal Standard - white
P0109	Septa Pro XS pneumatic push button no logo - chrome
R0184	Septa Pro XS pneumatic push button, no logo
R0100	ProSys half frame for wall hung WC pans (no cistern)
R0313	ProSys 1150mm height, pneumatic wall hung WC frame, 120 depth, front actuation
R0140	ProSys 820mm height, mechanical wall hung WC frame, 150 depth, front or top actuation
R0312	ProSys 820mm height, pneumatic wall hung wc frame 150 depth, front or top actuation
R0314	ProSys 1150mm height, freestanding mechanical wall hung WC frame, front actuation
E0060	Support frame with bolts for wall mounted toilet bowls


### ILLUSTRATED PRODUCT DETAILS

Weights	
T3545	22.00 KG

E: info@idealspec.co.uk | T: 0870 122 8822 | F: 0870 122 8282 | www.idealspec.co.uk

**Finishes** 





#### **FEATURES**





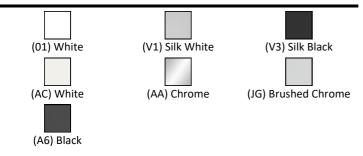
Ideal Standard (UK) Ltd. makes every effort to ensure that the information provided on its website is accurate. However, we cannot guarantee this, and accept no liability for any information or advice given via its website.

## Tesi Wall Hung Toilet

T3527 R0115	2.20 KG 0.34 KG	T3545	White (01)
R0153	12.20 KG	T3527	White (01)
Materia T3545 T3527	ls Vitreous China Plastic	R0115	White (AC)
R0115 R0153	Mixed Material Mixed Material	R0153	Neutral / No Finish (67)
		Designer	

Robin Levien, RDI

#### **FINISH OPTIONS**





WC bowl to BS EN 997 & BS EN 33

#### **Special Notes**

Fix the E0060 support brackets to the floor within the duct and secure the WC with bolts (supplied) and hidden fixing set provided. Screw the bolts to the back wall. Can be used with Concept Space, Concept Air and Tempo furniture WC units. The WC bowl should not be installed with lever activated cisterns fitted with a syphon. Oleas, Solea, Altes & Symfo are compatible with Prosys cisterns only. Please see flushplate section for full finish/colour options.

E: info@idealspec.co.uk | T: 0870 122 8822 | F: 0870 122 8282 | www.idealspec.co.uk

