Conca 120cm Washbasin

ILLUSTRATED


T3805	Conca 120cm no taphole washbasin with overflow
A1313	Built-in basin mixer kit 1, horizontal
E0157	Wall fixing set
A7372	Conca single lever built-in basin mixer with 220mm spout
S8803	Waste 1¼" Click plug waste, 80mm slotted tail
E0079	Trap 1¼" Contemporary metal bottle, 75mm seal

OPTIONS

T3881	Conca full pedestal
E2114	Free flow unslotted waste, ceramic

ILLUSTRATED PRODUCT DETAILS


Weights	i	Fin
T3805	32.00 KG	Т3
A1313	1.26 KG	
E0157	0.16 KG	A1
A7372	0.01 KG	
S8803	1.00 KG	EO
E0079	1.45 KG	20
Materials		
T3805	Fine Fireclay	
E0157	Metal	S 8
A7372	Chrome Plated Brass	
S8803	Chrome Plated Metal	EO
E0079	Chrome Plated Metal	10



Designer

Palomba Serafini Associati

FINISH OPTIONS



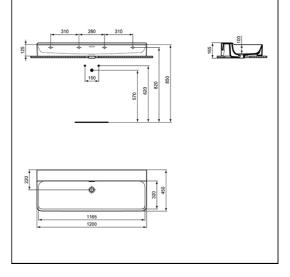
Standards

Washbasin to BS EN 14688 & BS EN 31

Special Notes

Washbasin wall mounted using E0157 wall fixing set with full pedestal mounted using 2 screws through the back of the basin (not supplied).





E: info@idealspec.co.uk | T: 0870 122 8822 | F: 0870 122 8282 | www.idealspec.co.uk

