Conca 120cm Washbasin

ILLUSTRATED


T3841 A1313	Conca 120cm no taphole washbasin with overflow, ground Built-in basin mixer kit 1, horizontal
E0157	Wall fixing set
A7372	Conca single lever built-in basin mixer with 220mm spout
S8803	Waste 1 ⁴ " Click plug waste, 80mm slotted tail
E0079	Trap 1¼" Contemporary metal bottle, 75mm seal

OPTIONS

T3881	Conca full pedestal
E2114	Free flow unslotted waste, ceramic

ILLUSTRATED PRODUCT DETAILS


Weights	5	Finish
T3841	32.00 KG	T384 1
A1313	1.26 KG	
E0157	0.16 KG	A1313
A7372	0.01 KG	
S8803	1.00 KG	E0157
E0079	1.45 KG	20137
Materials		A7372
T3841	Fine Fireclay	
E0157	Metal	S8803
A7372	Chrome Plated Brass	
S8803	Chrome Plated Metal	E0079
E0079	Chrome Plated Metal	20073



Designer

Palomba Serafini Associati

FINISH OPTIONS



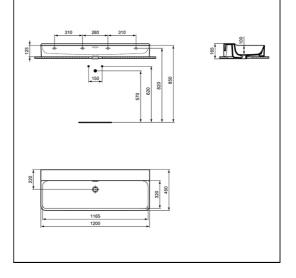
Standards

Washbasin to BS EN 14688 & BS EN 31

Special Notes

Washbasin wall mounted using E0157 wall fixing set with full pedestal mounted using 2 screws through the back of the basin (not supplied).





E: info@idealspec.co.uk | T: 0870 122 8822 | F: 0870 122 8282 | www.idealspec.co.uk

