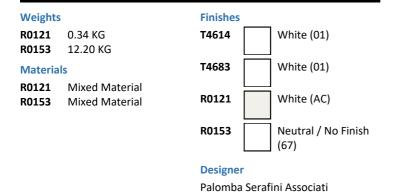
Ideal Standard i.life B Wall Mounted WC bowl

T4614 Ideal Standard i.life B wall mounted wc bowl with horizontal outlet and rimls+ technology T4683 i.life B toilet seat and cover, slow close R0121 Oleas M2 mechanical dual flushplate Ideal Standard - white R0153 ProSys 1150mm height, mechanical wall hung WC frame, 120 depth, front actuation

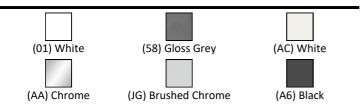
OPTIONS

T5003	Ideal Standard i.life B toilet seat and cover, slim, slow close
T5556	i.life B toilet seat no cover
R0100	ProSys half frame for wall hung WC pans (no cistern)
R0313	ProSys 1150mm height, pneumatic wall hung WC frame, 120 depth, front actuation
R0140	ProSys 820mm height, mechanical wall hung WC frame, 150 depth, front or top actuation
R0312	ProSys 820mm height, pneumatic wall hung wc frame 150 depth, front or top actuation
R0314	ProSys 1150mm height, freestanding mechanical wall hung WC frame, front actuation
S4305	Panekta outlet connector to convert horizontal outlet wcs to P trap

ILLUSTRATED PRODUCT DETAILS



FINISH OPTIONS



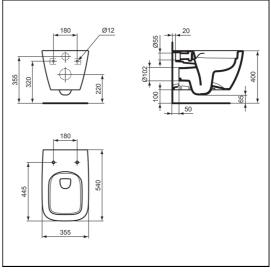
Standards

WC bowl to BS EN 997 & BS EN 33

Special Notes

Fix the E0060 support brackets to the floor within the duct and secure the







Ideal Standard i.life B Wall Mounted WC bowl

WC with bolts (supplied) and hidden fixing set provided. Screw the bolts to the back wall. Can be used with i.life furniture WC unit. Oleas, Solea, Altes & Symfo are compatible with Prosys cisterns only. Please see flushplate section for full finish/colour options.

